Data sheet KMA-F8

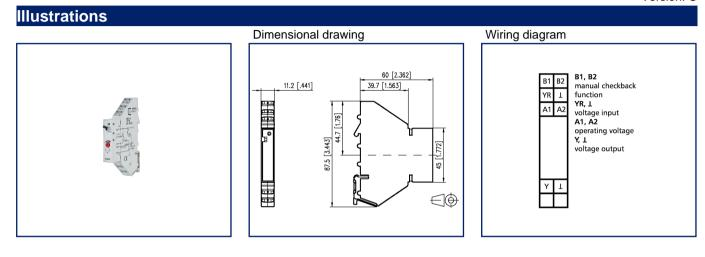


Page 1/6

P/N 110730

EAN 4250184123224

2023/06/23 Version: C

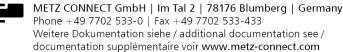


See enlarged drawings at the end of document

Product specification

The analog encoder is used as encoder for manual control variable definition, e.g. mixing valves, valve positions, temperature values, etc. The module can be operated in three modes, which can be commuted by means of integrated three-level switches (ON, OFF, AUTO). The switch position is signalized by external control contact terminals B1 and B2. The control variable can be set on the potentiometer at the front. The output signal 0 to 10 V is available on the Y terminal. If the switch is in AUTO position, the control variable is looped through over the YR terminal to the Y output without change.

- · Connection by spring clamp terminal blocks (push-in)
- Setpoint device
- Manual control level with checkback
- · LED brightness proportional to control variable





Data sheet KMA-F8



We realize ideas

Page 2/6

P/N 110730

EAN 4250184123224

2023/06/23 Version: C

Technical Data

Operating voltage	24 V AC/DC -15% +20%
Power consumption AC (max.)	30 mA
Power consumption DC (max.)	19 mA
Duty cycle relative	100 %
Manual control level	
Mechanical life	1x10 ³ switching cycles
Switching capacity (min.)	3 V AC/DC / 50 μA
Switching capacity (max.)	24 V AC/DC / 50 mA
Test voltage	100 V, 50 Hz, 1 min
Inputs	
Voltage input (YR)	0 - 10 V DC
Outputs	
Voltage output (Y)	0 - 10 V DC
Output current (max.) switch position "ON"	1 mA - 10 mA
Switch AUTO/ON	shortcircuit proof
Indicator	red LED
Housing	
Dimensions	
Dimension (W x H x D)	11.2 mm x 87.5 mm x 60 mm
Dimension (W x H x D)	0.441 in. x 3.445 in. x 2.362 in.
Weight	43 g
Mounting style	Standard rail TH35
Mounting position	any
Apposition	without distance
Connection type	Spring clamp terminal blocks
Terminal blocks	
Wire cross section solid	0.08 mm ² - 2.5 mm ² / AWG 28-14
Wire cross section multi	0.08 mm² - 0.75 mm² / AWG 28-18
Wire cross section with wire ferrule	0.08 mm ² - 0.75 mm ² / AWG 28-20





Data sheet **KMA-F8**



Page 3/6

P/N 110730

EAN 4250184123224

2023/06/23 Version: C

Technical Data

Material	
Material - Housing	Polyamid 6.6 V0
Color	gray
Material - Terminal block	Polyamid 6.6 V0
Protection category according to IEC 60529	
Protection category - housing (acc. to IEC 60529)	IP40
Protection category - terminal blocks (acc. to IEC 60529)	IP20
Temperature range	
Operating	
Temperature - Operating °C	-5 °C - 55 °C
Temperature - Operating °F	23 °F - 131 °F
Storage	
Temperature - Storage °C	-20 °C - 70 °C
Temperature - Storage °F	-4 °F - 158 °F
Power loss	
Power loss (typical) during 24 V DC operation	390 mW
Power loss (typical) during 24 V AC operation	530 mW
Classifications	
ETIM 6.0	EC000310
ETIM 7.0	EC000310
ETIM 8.0	EC000310





Data sheet KMA-F8



Page 4/6

P/N 110730

EAN 4250184123224 2023/06/23 Version: C

Accessories	
P/N	Designation
110727	Labeling plate for KMA-F8
110728	Connecting bridge, 10 pole





Data sheet KMA-F8



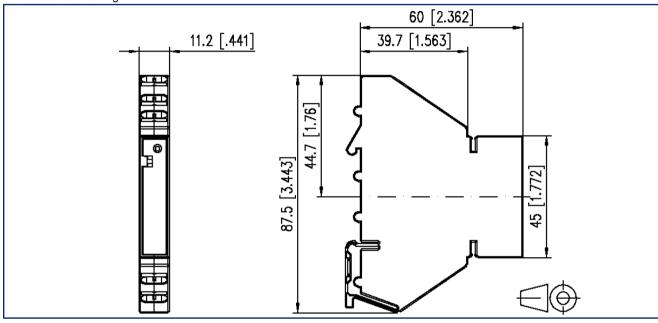
Page 5/6

P/N 110730

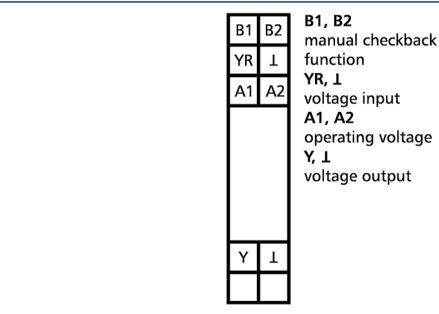
EAN 4250184123224

2023/06/23 Version: C





Wiring diagram





Data sheet KMA-F8



We realize ideas

Page 6/6

P/N 110730

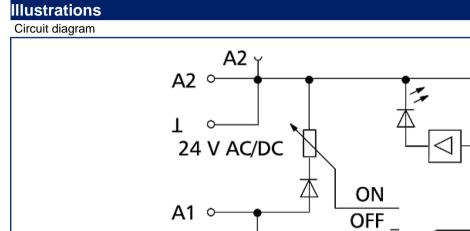
EAN 4250184123224

οL

οY

0-10 V DC

2023/06/23 Version: C



 $YR \sim$

0-10 V DC

B1 ~ A1 ⁺

AUTO



