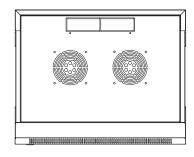
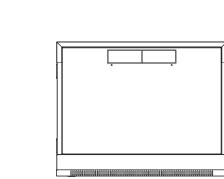


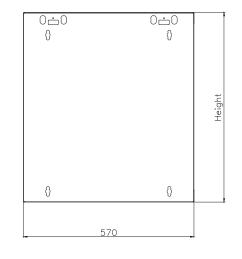
FRONT



тор



BOTTOM



BACK

SIDE

450

.11111111111111111111

Ð

HII)

Height

Model No.	Capacity(U)	Height (mm)
SE5406 <b>■</b> 00	6	370
SE5409 <b>■</b> 00	9	500
SE5412 <b>■</b> 00	12	635
SE5415 <b>■</b> 00	15	770
SE5418 <b>■</b> 00	18	900

## Standard:

Comply with ANSI/EIA RS-310-D、IEC60297-2、DIN41494;PART1; DIN41494;PART7 Material:

SPCC Cold Rolled Steel;

rails: 1.2mm, others: 1.0mm

Loading capacity: Static loading: 60KG Feature:

- Flat packing and patent frame, packing time is less than 5 minutes, around 1/3~ 1/4 assembled original volume when flat pack
- Cable entry on both of top cover and bottom panel
- Steel front door, opening direction of door can be changed, turning angle of front door is over 180 degrees
- Different optional style of doors
- Wall mounted panel, convenience for installation, locked from inside with screw, avoiding to be stolen or accidentally dropped
- Flat side panel, easy installation
- Installation depth of mounting profile can be available changed
- 19"standard installation ;



**26.99.0151 VALUE 19" Wall Mount Rack 12U** EAN 7611990137787